

MONTHLY MEMBERSHIP PROGRESS REPORT

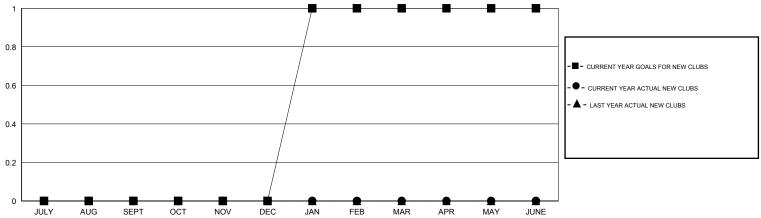
District 9 SW

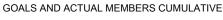
Results as of: 5/31/2015

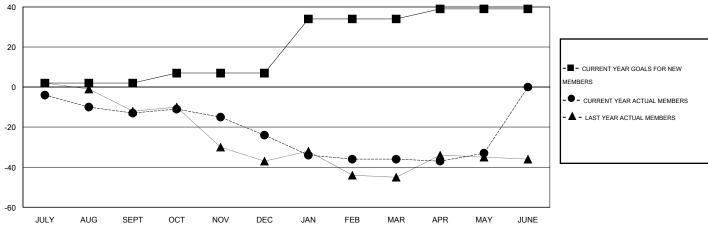


		Clubs					Members		
	RESUL	TS FOR 2014-2015	i		RESULTS FOR 2014-2015				
QUARTER	NEW CLUB GOAL	NEW CLUBS	DROPPED CLUBS	NET GAIN/LOSS	QUARTER	NEW MEMBER GOAL	CHARTER AND NEW MEMBERS ADDED	DROPPED MEMBERS	NET GAIN/LOSS
JULY/AUG/SEPT OCT/NOV/DEC	0 0	0 0	0 0	0 0	JULY/AUG/SEPT OCT/NOV/DEC	2 5	29 26	42 37	-13 -11
JAN/FEB/MAR APR/MAY/JUNE	1 0	0	1 0	-1 0	JAN/FEB/MAR APR/MAY/JUNE	27 5	24 16	36 13	-12 3

GOALS AND ACTUAL NEW CLUBS CUMULATIVE







DROPPED CLUBS: 1 DROPPED MEMBERS		36 CLUBS OF 55 ADDED 1 OR MORE NEW MEMBERS	GENDER DISTRIBUT MALE FEMALE	TION 1,034 (71.41%) 414 (28.59%)	
DECEASED CLUB CANCELLED OTHER	18 16 94	CLICK HERE FOR HEALTH ASSESSMENT DATA	FAMILY UNIT MEMBERS HEAD OF HOUSEHOLD		370 181
TOTAL	128		NON-HEAD OF HOUSEHOLD	189	